Microsoft
Technology
Associate

MICROSOFT TECHNOLOGY ASSOCIATE

## Student Study Guide

**EXAM 98-364** 

**Database Administration Fundamentals** 



## Preparing for MTA Certification

MICROSOFT TECHNOLOGY ASSOCIATE (MTA) STUDENT STUDY GUIDE FOR DEVELOPERS

98-364 Database Administration Fundamentals

#### **Authors**

Peggy Fisher (Web Development and Database Administration). Peggy teaches computer science at a rural high school in central, Pennsylvania. Indian Valley High School offers courses in programming (C#, VB, and Java for the AP course), and Web design (Expression Web, HTML, JavaScript, and CSS). Peggy worked for a large insurance company outside Philadelphia, Pennsylvania, prior to leaving the corporate world to join the field of education. She has been at IVHS for the past eight years and truly enjoys her new career. Peggy also teaches part-time at Pennsylvania State University in the Continuing Education program. Her goal in teaching is to instill the love of learning so that her students will graduate and become lifelong learners. Peggy is the co-author of the Web Development Exam Review Kit in the MTA Exam Review Kit series.

Patricia Phillips (Lead Author and Project Manager). Patricia taught computer science for 20 years in Janesville, Wisconsin. She served on Microsoft's National K-12 Faculty Advisory Board and edited the Microsoft MainFunction website for technology teachers for two years. For the past five years she has worked with Microsoft in a variety of roles related to K-12 curriculum development and pilot programs including Expression Studio web design and XNA game development. In her role as an author and editor, Patricia wrote several articles and a student workbook on topics including computer science, web design, and computational thinking. She is currently the editor of the Computer Science Teachers Association newsletter, the Voice.

This content is only for use by or provision to students for their personal use.

Some examples depicted herein are provided for illustration only and are fictitious. No real association or connection is intended or should be inferred.

Microsoft and other trademarks listed at <a href="http://www.microsoft.com/about/legal/en/us/IntellectualProperty/Trademarks/EN-US">http://www.microsoft.com/about/legal/en/us/IntellectualProperty/Trademarks/EN-US</a> are trademarks of the Microsoft group of companies. All other marks are property of their respective owners.

© 2010 Microsoft Corporation. All Rights Reserved. This content is provided "as-is" and Microsoft makes no warranties, express or implied.

## Contents

Intro	duction	v		
Care	Career Planning vi			
Explo	oring Job Roles	viii		
Value	e of Certification	х		
00	DO A DATABASE ADMINISTRATION FUNDAMENTALS			
		_		
Unde				
1.1	Understand how data is stored in tables	5		
1.2	Understand relational database concepts	7		
1.3	Understand data manipulation language (DML)	9		
1.4	Understand data definition language (DDL)	11		
Crea	ting Database Objects	13		
2.1	Choose data types	15		
2.2	Understand tables and how to create them	17		
2.3A	Create views using T-SQL	19		
2.3B	Create views using a graphical designer	21		
2.4	Create stored procedures and functions	23		
	Caree Explo Value  98-3 Unde 1.1 1.2 1.3 1.4 Crea 2.1 2.2 2.3A 2.3B	Value of Certification.  98-364 DATABASE ADMINISTRATION FUNDAMENTALS  Understanding Core Database Concepts  1.1 Understand how data is stored in tables 1.2 Understand relational database concepts 1.3 Understand data manipulation language (DML) 1.4 Understand data definition language (DDL)  Creating Database Objects 2.1 Choose data types 2.2 Understand tables and how to create them 2.3A Create views using T-SQL 2.3B Create views using a graphical designer		

CHAPTER 3	Manipulating Data25			
	3.1A	Select data utilizing SELECT with simple queries	27	
	3.1B	Select data utilizing SELECT with complex queries	29	
	3.2	Insert data	31	
	3.3	Update data	33	
	3.4	Delete data	35	
CHAPTER 4	Unde	rstanding Data Storage	37	
	4.1	Understand normalization	39	
	4.2	Understand primary, foreign, and composite keys	41	
	4.3	Understand indexes	43	
CHAPTER 5	Admi	nistering a Database	45	
	5.1	Understand database security concepts	47	
	5.2	Understand database backup and restore	49	
CHAPTER 6	Datal	base Concepts Review	51	
		Database administration fundamentals review	53	

### Introduction

TA validates building-block technology concepts and helps students explore, discover and pursue successful careers in Information Technology (IT) in an exciting and rewarding way! As the first step in the Microsoft Technology Certification Series, this new, entry-level certification provides students with confidence, credibility, and differentiation.

**Explore IT career options without committing a lot of time and resources** MTA exams validate the core technology knowledge that is in demand today by businesses around the world. Whether you want to explore becoming a network administrator, software engineer, web developer, or database analyst, MTA gets you started on the right path.

**Prepare to compete** A little investment in IT can go a long way in today's job market. Becoming MTA certified helps you build a solid foundation to prepare for intermediate technology studies and for Microsoft Certified Technology Specialist (MCTS) certifications. It can also help you compete on college admissions and jumpstart your IT career planning!

**Empower yourself** As the first step toward becoming an MCTS, MTA shows your commitment to technology while connecting you with a community of more than five million Microsoft Certified Professionals. Learn from them and show them what you know by becoming MTA certified!

This MTA Student Study Guide serves as a study tool to help students prepare for their MTA certification exam. Students are challenged with real-life situations for each of the major topics covered in the exam. Although successful completion of the study guide exercises does not guarantee that you will pass your MTA exam, it is an excellent way to gauge your readiness to take the exam and build confidence that you know your stuff on exam day.

I wish you all the best as you prepare for a successful career in technology!

Victoria Pohto

Victoria Pohto MTA Product Marketing Manager

## Career Planning

ost IT solutions or infrastructure built on Microsoft technologies require proficiency with one or all of the following products, often referred to as "The Microsoft Stack."

- Microsoft Windows® Server® as the data center. or development platform
- Microsoft SQL Server® as the data and business intelligence (BI) platform
- Microsoft Visual Studio<sup>®</sup> as the suite of application life-cycle management tools

MTA is the starting point of Microsoft technology certifications, providing aspiring technologists with the fundamental knowledge essential to succeed with continued studies and a successful career with technology.

Preparing for and becoming MTA certified helps you explore a variety of career paths in technology without investing a lot of time and money in a specialized career path. When you find a path that is right for you, Microsoft learning products and certification can help you prepare and guide your longer-term career planning.

If you already know that you want to start building a career in technology, MTA preparation and certification is the recommended entry point. Becoming MTA certified shows that you have a firm working

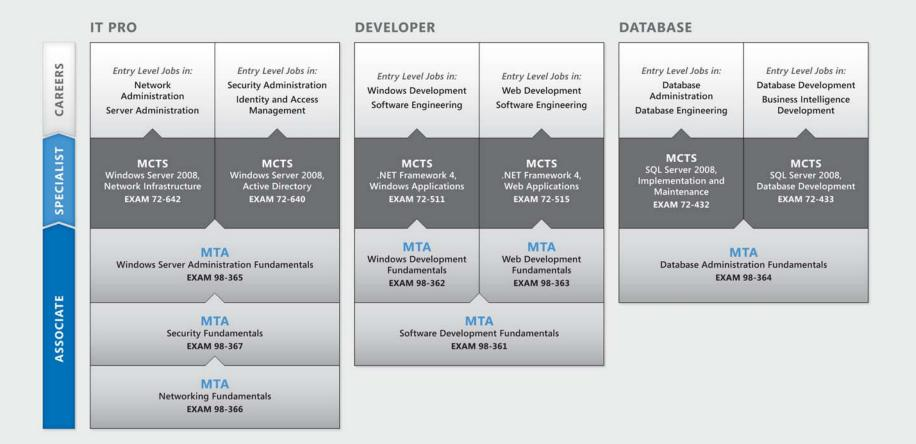
knowledge of the fundamental IT concepts critical for success with intermediate learning and certifications such as Microsoft Certified Technology Specialist (MCTS). Moreover, Microsoft certifications demonstrate an individual's commitment of selfinvestment and confidence to take his or her knowledge and skills to the next level with an industry-recognized credential.

MTA is not a "career certification," meaning that employers recognize you as "job ready," but it is the first step toward that career goal and can help differentiate you for an internship or to college admissions committees. As you prepare for your first job focusing on technology, be sure that you are equipped with an MCTS credential—the intermediate level certification that validates Microsoft product and technology skills.

The MTA Certification path on the next page shows you the MTA exams that are recommended prior to taking on some of Microsoft's intermediate technology certification, MCTS.

### Microsoft Technology Associate Certification Paths

MTA is the recommended first step in the Microsoft IT Certification Program, and does not require pre-requisite exams. MTA certifications are not a pre-requisite for MCTS exams. One MTA exam = One certification.



For full Microsoft Certification roadmaps, visit **http://www.microsoft.com/learning/certificatior** 

## **Exploring Job Roles**

hoosing a career path is a big decision and it's not always easy, but you're not alone! Microsoft created a career site to help students understand the options and possibilities of pursuing a career in IT. The site also connects you with learning resources, student techie communities, and much more to help you prepare for a career in technology.

To chart your career with Microsoft technology, visit www.microsoft.com/learning/career/en/us/career-org-charts.aspx.

#### **Database Administrator**

As a database administrator, you are in charge of important databases that span multiple platforms and environments. You are a strong team player who thrives in a fast-paced environment. You build complex, highly scalable databases that meet business needs and security requirements. You are an expert in optimizing, maintaining, and troubleshooting databases, but also in designing archival, data distribution, and high-availability solutions.

#### **Server Administrator**

As a server administrator, you are in charge of implementing and managing some of the most important technology in your organization—the servers. You use extensive monitoring and profiling tools to manage the network and tune systems so they perform at optimal levels. You are an expert in Active Directory<sup>®</sup>, and you have an in-depth understanding of network protocols, and file and directory security.

#### **Computer Support Technician**

Consider starting your IT career by becoming a consumer support technician. You don't need any formal work experience, but a company might require that you know how to install, administer, and troubleshoot operating systems in a home network environment that has desktop computers, laptops, and printers. As a consumer support technician, you'll also handle network, virus, malicious software, and hardware support issues. You'll typically find this position in small to medium-sized organizations.

## **Exploring Job Roles**

#### **Web Developer**

using the dynamic programming tools and languages that fuel the web. You might work independently or be part of a team that builds and integrates interactive web sites, applications, and services for both internal and public sites. Your role is to make it work, which means developing web applications and testing them on various browsers, enhancing and modifying them as necessary to ensure the best experience for the user. As a web developer, you might also architect websites, design data-driven applications, and find efficient clientserver solutions. You must have an in-depth understanding of the software development life cycle and be able to communicate project status, issues, and resolutions.

As a web developer, you are an expert in

#### **Windows Developer**

As a Windows client developer, knowing how to optimize Windows code and track bugs is a given. But you also know how to use Microsoft Visual Studio® and the Microsoft .NET frame-

work to design, develop, test, and deploy Windowsbased applications that run on both corporate servers and desktop computers. Your key talents include understanding multiple Windows application models

and n-tier applications, and knowing how to work with object-oriented programming, algorithms, data structures, and multithreading. Windows developers have an in-depth understanding of software engineering principles, software life cycles, and security principles.

Additional Online Resources for New Developers: http://msdn.microsoft.com/beginner http://msdn.microsoft.com/rampup

#### **Imagine Cup**



The Imagine Cup is the world's premier student technology competition where students from

around the world can learn new skills, make new friends, and change the world. Competitions include Software Design, Embedded Development, Game Design, Digital Media and Windows Phone 7. The brightest young minds harness the power of technology to take on the world's toughest problems.

www.imaginecup.com

### Value of Certification

echnology plays a role in virtually everything we do. In the 20-plus years since Microsoft has been certifying people on its products and technologies, millions of people have gained the knowledge, expertise, and credentials to enhance their careers, optimize business solutions, and create innovation within just about every business and social sector imaginable. Today's Information Technology (IT) hiring managers are more often using professional credentials, such as Microsoft certification, to identify properly skilled IT candidates. Certification becomes a way to easily differentiate qualified candidates in a sea of resumes.

The job outlook for IT professionals, as reported in a study prepared by the U.S. Department of Labor's Bureau of Labor Statistics (BLS), is positive! The BLS indicates an increase that will be "faster than the average for all occupations through 2014" for Computer Support Specialists, Systems Engineers, Database Administrators, and Computer Software Engineers. One significant message resulting from this study is that information and communications

technology (ICT) skills are the entry ticket to the job market, regardless of the country, industry, or job function. Information Technology is clearly an area worth investing time, resources, and education in – and technology certification is a key part of the education process, validating product and technology expertise as a result of their learning experiences.

Microsoft IT Certifications provide objective validation of the ability to perform critical IT functions successfully for worldwide IT professionals, developers, and information workers. Microsoft certifications represent a rich and varied spectrum of knowledge, job roles, and responsibilities. Further, earning a specific certification provides objective validation of the candidate's ability to perform critical IT functions successfully. Embraced by industry professionals worldwide, Microsoft certification remains one of the most effective ways to help reach long-term career goals.





## Understanding Core Database Concepts

#### IN THIS CHAPTER

- 1.1 Understand how data is stored in tables
- 1.2 Understand relational database concepts
- 1.3 Understand data manipulation language (DML)
- 1.4 Understand data definition language (DDL)



#### Understand how data is stored in tables

**SCENARIO:** High-school student Rajesh M. Patel works part-time in his dad's cycle shop in Pune, India. Pune was the first city in India to have dedicated lanes for cycles.

Raj's dad currently keeps track of his inventory using pencil and paper. Ordering parts and accessories or counting inventory takes several days. Raj is taking a database management class in school and he realizes that his dad's business could benefit greatly by implementing a database management system.

Raj needs to review a few basic concepts before he starts, and has made of list of topics he knows will be important in the first steps of the project.

- 1. Identify tables that Raj might create for the database.
  - a. a parts table, a cycle table, and an accessories table
  - **b.** one table for all parts, cycles, and accessories
  - **c.** a table for each part, each cycle, and each type of accessory (a helmet table, a biking glove table, and so on)
- 2. Identify the fields that Raj should use for column headings of the parts table.
  - a. part number, part name, cycle number, and cycle name
  - **b.** part number and quantity sold
  - c. part number, part name, quantity, color, and cycle identifier
- 3. What is the name of the data located at the intersection of a row and column?
  - **a.** field
  - **b.** record
  - c. variable

hint

Think of a database table as an Excel® spreadsheet that contains rows and columns. The data in one table may need to reference data in another.

- **1.** Raj will need these tables:
  - a. a parts table, a cycle table, and an accessories table
- 2. Raj should use these fields for the column headings of the parts table:
  - c. part number, part name, quantity, color, and cycle number
- 3. The name of the data located at the intersection of a row and column is:
  - a. field

#### **Essential details**

- A **field** is a location in a record in which a particular type of data is stored.
- A **column** is an attribute for a row or record.
- A **row** is a record within a table.
- A **table** is a database object consisting of rows and columns.
- A **record** is a data structure that is a collection of fields (elements), each with its own name and type that appear in a table as group of fields across one row.

- http://msdn.microsoft.com/en-us/library/aa174501(SQL.80).aspx
- http://msdn.microsoft.com/en-us/library/ms189104.aspx

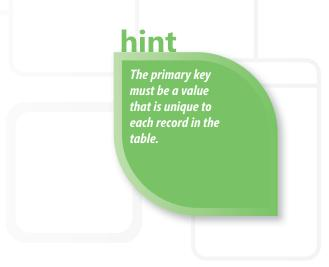




#### **Understand relational database concepts**

**SCENARIO:** The next step for Raj in the design of the database to streamline his father's cycle business is to determine the most useful relationships between the tables. He knows that he needs to create a relational database because it will be important to conduct searches by using data in one table to find additional data in another table. Figuring out a design that best meets the needs of the cycle shop is a critical step. While reviewing his current business requirements, he realizes that he needs to add another table to include the suppliers of the parts for the cycles. This new table requires Raj to update the parts table to include a foreign key to the supplier table.

- 1. What is the relationship between the supplier table and the parts table?
  - a. one-to-one
  - **b.** one-to-many
  - c. many-to-many
- 2. What is a good foreign key for the relationship between the cycle table and the parts table?
  - a. part number
  - **b.** cycle model number
  - c. part name
- 3. What is a suggested primary key for the accessory table?
  - a. accessory number
  - **b.** accessory name
  - c. accessory model



- 1. The relationship between the supplier table and the parts table is:
  - **b. one-to-many.** Every supplier provides one-to-many parts.
- 2. A good foreign key for the relationship between the cycle table and the parts table is:
  - a. part number. Each cycle will have many unique parts.
- 3. A primary key for the accessory table is:
  - a. accessory number. Many accessories might have the same name and model.

#### **Essential details**

- Most modern database management systems implement a **relational model** in which the data is organized in relations (tables).
- A one-to-one relationship is an association between two tables in which the primary key value of each
  record in the primary table corresponds to the value in the matching field of one, and only one, record in the
  related table.
- A **many-to-many relationship** is a complex association between two sets of parameters in which many parameters of each set can relate to many others in the second set.
- A **parent/child relationship** is a relationship between nodes in a tree data structure in which the parent is one step closer to the root (that is, one level higher) than the child.

core

• **Primary Keys** are unique data identifiers.

- http://msdn.microsoft.com/en-us/library/aa174501(SQL.80).aspx
- http://www.asp.net/sql-server/videos/designing-relational-database-tables
- http://msdn.microsoft.com/en-us/library/aa224764(SQL.80).aspx



#### **Understand data manipulation language (DML)**

**SCENARIO:** Raj has the cycle database setup for his dad's cycle shop in India. The next step is to work with his dad to learn what operations he will need to perform with the database. These are called **user requirements**. His dad needs the new application to perform these initial tasks (other requirements will be defined later):

- Create various inventory reports
- Produce sales reports (by cycle model, price, and so on)
- Add new inventory to the system when it arrives
- Change the cost of cycles and parts as necessary
- Remove cycles from the database when they are sold
- 1. What DML (data manipulation language) command must be used to indicate that a cycle was sold and should be removed from the Cycle table?
  - a. DELETE FROM Cycle WHERE cycle id = T1234
  - **b.** REMOVE FROM Cycle WHERE cycle id = T1234
  - c. ERASE FROM Cycle WHERE cycle id = T1234
- 2. What command is used to report on the current on-hand quantities of red cycles?
  - a. SELECT cycle model WHERE cycle color = 'red'
  - **b.** SELECT \* FROM Cycle WHERE cycle color = 'red'
  - c. FIND \* FROM Cycle WHERE cycle color = 'red'
- 3. How is a new cycle added to the Cycle table in the database?
  - a. INSERT INTO Cycle (C3425, 'Rockrider, 'red', 9999.00)
  - b. ADD INTO Cycle VALUES (C3425, 'Rockrider', 'red', 9999.00)
  - c. INSERT INTO Cycle VALUES (C3425, 'Rockrider', 'red', 9999.00)


Be very careful when using the DELETE command; it is easy to accidentally delete all rows in a table. Use a WHERE clause unless you want the table erased.

- **1.** The DML (data manipulation language) command used to indicate that a cycle was sold and should be removed from the Cycle table is:
  - a. DELETE FROM Cycle WHERE cycle number = T1234
- 2. The command used to report on the current on-hand quantities of red cycles is:
  - b. SELECT \* FROM Cycle WHERE cycle color = 'red'
- **3.** A new cycle is added to the Cycle table in the database with:
  - c. INSERT INTO Cycle VALUES (C3425, 'Rockrider', 'red', 9999.00)

#### **Essential details**

- Structured query language (**SQL**) is a relational database language used in querying, updating, and managing relational databases and is the de facto standard for database products.
- Data manipulation language (**DML**) is used to insert, update, and delete data and to query a database.
- Data definition language (**DDL**) is used to create, modify, or drop relational databases, entities, attributes, and other objects (e.g. views).

- http://msdn.microsoft.com/en-us/library/ms191524.aspx
- http://msdn.microsoft.com/en-us/library/dd787894(BTS.10).aspx
- http://msdn.microsoft.com/en-us/rampup/ee832799.aspx





#### **Understand data definition language (DDL)**

**SCENARIO:** Raj is making excellent progress automating his dad's cycle shop. He has reduced the amount of paperwork and provided more accurate information for his dad to maintain the current inventory.

As a result of the automation, his dad has decided that he wants to use a website to advertise and sell cycles. Raj is in charge of the next phase of this exciting change to the cycle shop business.

Raj immediately realizes that the current database schema needs to be changed. If they are going to allow users to buy from the internet, he needs to have photos of all their products, including cycles, accessories, and parts.

- 1. Which DDL command can Raj use to add a new field to the Cycle table to store the filename of the photo?
  - a. ALTER TABLE Cycle ADD photo file name CHAR (30) NULL
  - **b.** ADD photo file name TO TABLE Cycle
  - c. ALTER Cycle TABLE USING photo file name CHAR(30) NULL
- 2. In the example in the previous question, what effect does the word NULL have when adding a new cycle to the table?
  - a. requires the user to enter a filename for the photo
  - **b.** does not require the user to enter a filename for the photo
  - c. automatically enters a filename for the photo
- 3. What is the main difference between the DML command DELETE and the DDL command DROP?
  - a. They accomplish the same task; therefore, there is no difference
  - **b.** DELETE removes all (or a subset of) records from the table only; it does not remove the table
  - **c.** DROP removes all records from the table only; it does not remove the table

hint

The ALTER
command can be used
to add new fields or
change the format of
existing fields. Example:
CHAR(20) to
VARCHAR(35).

- 1. Raj can add a new field to the Cycle table to hold the file name of the photo with:
  - a. ALTER TABLE Cycle ADD photo file name CHAR (30) NULL
- 2. When adding a new cycle to the table, the word NULL:
  - b. does not require the user to enter a file name for the photo
- 3. The main difference between the DML command DELETE and the DDL command DROP is:
  - b. DELETE removes all (or a subset of) records from the table only; it does not remove the table

#### **Essential details**

- A **schema** is a description of a database to a database management system (DBMS) in the language provided by the DBMS.
- Data definition language (**DDL**) defines database objects including entities, attributes, views, and indexes.
- **CREATE** adds databases or objects.
- ALTER changes databases or objects.
- DROP removes databases or objects.

- http://msdn.microsoft.com/en-us/library/ms175941.aspx
- http://support.microsoft.com/kb/180841
- http://msdn.microsoft.com/en-us/library/ms734677.aspx





# Creating Database Objects

#### IN THIS CHAPTER

- 2.1 Choose data types
- 2.2 Understand tables and how to create them
- 2.3A Create views T-SQL
- 2.3B Create views using a graphical designer
- 2.4 Create stored procedures and functions



#### **CREATING DATABASE OBJECTS 2.1**

#### **Choose data types**

**SCENARIO:** Yuhong Li's son, Yan, is taking a programming course in school and he asked her advice on selecting a project for class. Yuhong suggests that Yan create a program to help organize her CD collection that she has accumulated over the years.

Yan likes the idea. He can create a database table to store all of data related to his mother's collection and use C# or Visual Basic to create a user interface to search, add, and delete information from the table.

Yan knows that defining the table fields is very important and selecting the right data type for each field is critical.

- 1. What data type should Yan use to store the CD label name?
  - **a.** char or variable char
  - **b.** name
  - c. integer
- 2. What data type should he use to store the number of tracks on each CD?
  - a. real number
  - **b.** integer
  - **c.** char
- 3. What data type should Yan use to store the duration of the song in total seconds?
  - **a.** byte
  - **b.** integer
  - c. Boolean



- 1. To store the CD label name Yan should use:
  - a. char or variable char
- 2. To store the number of tracks on each CD Yan should use:
  - **b. integer.** You can't have a decimal portion of a song, and the value may be used in a math calculation such as total tracks on all albums.
- **3.** To store the duration of the song Yan should use:
  - **b. integer.** The duration can be saved as total seconds and the application can change it back to minutes and seconds if needed.

#### **Essential details**

- **Data types** specify the possible range of values of the set, the operations that can be performed on the values, and the way in which the values are stored in memory.
- Integer data types store whole numbers.
- Floating-point data types store any real numbers.
- Character stores A-Z or 0-9—any digit or letter that math functions will not be applied to.
- Boolean stores 1 or 0, true or false.

- http://msdn.microsoft.com/en-us/beginner/ff715351.aspx
- http://msdn.microsoft.com/en-us/library/aa258271(SQL.80).aspx
- http://msdn.microsoft.com/en-us/library/aa716185(VS.60).aspx



#### Understand tables and how to create them

**SCENARIO:** Yan has gathered together all of the CDs in his mother's collection – she has more than he imagined!

He has identified the data fields he needs in his database table and the best data type for each piece of data, so he is ready to create the database tables. Yan plans to set up the table using proper ANSI SQL syntax and wants to brush up on the details before he begins.

- 1. Proper ANSI SQL syntax refers to a set of rules that:
  - a. decide if a field can contain a blank value or not
  - **b.** determine the size of all the data fields
  - **c.** govern the structure and content of statements
- 2. Which SQL command is used to add a new table?
  - **a.** CREATE TABLE table\_name (column\_name data type null/not null, column\_name data type null/not null, and so on)
  - **b.** ADD TABLE table\_name (column\_name data type null/not null, column\_name data type null/not null, and so on)
  - **c.** INSERT TABLE table\_name (column\_name data type null/not null, column\_name data type null/not null, and so on)
- 3. Based on the information Yan has gathered, what data field can he use for a unique key to access the data in the table?
  - a. artist name
  - **b.** CD label name
  - c. track name

When choosing a key to the table, make sure it is unique among all of the records in

vour table.

- 1. Proper ANSI SQL syntax refers to a set of rules that:
  - c. govern the structure and content of statements
- 2. The SQL command used to add a new table is:
  - a. CREATE TABLE table \_ name (column \_ name data type null/not null, column \_ name data type null/not null, etc.)
- 3. The data field Yan can use for a unique key to access the data in the table is:
  - b. CD label name

#### **Essential details**

- **ANSI SQL syntax** is the grammar and rules governing the structure and content of statements.
- A **table** is a data structure usually consisting of a list of entries.
- An identifier for a record in a data file that is unique and found in only one record is called a **key**. A Social Security number may serve as a key in an database of employees.

- http://msdn.microsoft.com/en-us/library/ms365315.aspx
- http://msdn.microsoft.com/en-us/library/aa258255(SQL.80).aspx
- http://msdn.microsoft.com/en-us/library/aa977477(VS.71).aspx





#### **Create views using T-SQL**

**SCENARIO:** Yan is learning about views in his database management class. His instructor explained that there are two approaches to creating views: using a command line language T-SQL (Transact-SQL) or by using a graphical designer.

Yan wants to apply his new learning to the database project he is creating for his mother's CD collection. He has identified the following requirements for his application and will use T-SQL to create views:

- · View all CDs sorted in alphabetical order
- Report on all CDs with a certain number of tracks
- Create a list of CDs by artist
- Calculate a count of all CDs
- 1. What is the best application of views and T-SQL for this project?
  - a. create separate views with the information for each request
  - **b.** create a new table for each of requirements in the list
  - c. add data to the existing tables when more CDs are purchased
- 2. Which of the following is an important benefit of using views?
  - a. allow the user to access the data in the tables directly
  - **b.** reduce the storage requirements for the application and database
  - c. use to represent summation data
- 3. Which code segment creates a view containing the title, artist, and year for all CDs with more than 10 tracks?
  - a. CREATE VIEW CD \_ More \_ than \_ 10 AS SELECT CD \_ Title, CD \_ Art-CD Year FROM CD Collection WHERE Tracks > 10

  - c. CREATE VIEW AS CD More than 10 FROM CD Collection WHERE Tracks > 10

### hint

Use views to restrict access. Create a view for an employee to see only his or her payroll information in a table that contains all employees.

- 1. The best application of views and T-SQL for this project is to:
  - a. create separate views with the information for each request
- 2. An important benefit of using views is that views:
  - c. can be used to represent summation data
- **3.** The following code creates a view containing the title, artist, and year for all CDs with more than 10 tracks:
  - a. CREATE VIEW CD \_ More \_ than \_ 10 AS SELECT CD \_ Title, CD \_ Artist, CD \_ Year
    FROM CD \_ Collection WHERE Tracks > 10

#### **Essential details**

- A **view** is a saved query that creates a virtual table from the result set of the query.
- A query is a specific set of instructions for extracting/selecting particular data.
- A **graphical designer** is an application, such as Microsoft Access, that is object-oriented and drag-and-drop driven.
- Transact-SQL (T-SQL) is a sophisticated query language with additional features beyond
  what is defined in the ANSI SQL.

- http://msdn.microsoft.com/en-us/library/aa260642(v=SQL.80).aspx
- http://msdn.microsoft.com/en-us/library/bb510741.aspx
- http://msdn.microsoft.com/en-us/data/ff687144.aspx



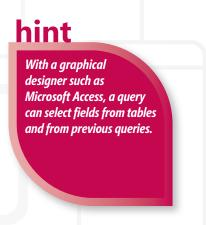


#### **Create views using a graphical designer**

**SCENARIO:** The views that Yan created using T-SQL were very useful for his mother. She can easily identify CDs that are in her collection using lists that can be sorted in a variety of ways. This is so much easier than creating piles of CDs on the living room floor!

Now that Yan has practice in creating views using T-SQL, he wants to create the same queries using a graphical designer. Practice with both approaches will certainly help him in his certification exam.

- 1. How is a graphical designer such as JetSQL different from T-SQL?
  - a. Graphical designers use a command-line interface
  - b. Graphical designers are object-oriented
  - c. Graphical designers are only used for SQL Server databases
- 2. Identify the correct sequence of steps to create a view in Access® that uses JetSQL:
  - a. Create a query, identify source table(s) and/or query(s), select fields, set criteria, run, and display
  - b. Create a query, identify data fields, select table(s), set criteria, run, and display
  - c. Create a query, identify criteria, select table(s), select fields, run, and display
- 3. What additional criteriona must be specified to retrieve all CDs in alphabetical order?
  - a. ORDER BY
  - b. WHERE
  - c. SELECT



- **1.** A graphical designer such as *JetSQL* is different from T-SQL in that:
  - b. graphical designers are object-oriented
- 2. The correct sequence of steps to create a view in Access is:
  - a. create a query, identify source table(s) and/or query(s), select fields, set criteria, run, and display
- **3.** The additional criteria to retrieve all CDs in alphabetical order is:
  - a. ORDER BY

#### **Essential details**

- A **view** is a saved guery creating a virtual table of the result set of that guery.
- A query is a specific set of instructions for extracting particular data.
- **Graphical designers** include applications such as Microsoft Access, which are object-oriented and drag-and-drop driven.

- http://msdn.microsoft.com/en-us/library/aa196232(SQL.80).aspx
- http://msdn.microsoft.com/en-us/library/aa140011(office.10).aspx
- http://msdn.microsoft.com/en-us/library/ms365414.aspx



#### **Create stored procedures and functions**

**SCENARIO:** After having gone through the process of creating the CD collection database for his mother, Yan realizes that this type of structure can be used for many other inventory databases.

He has discovered that some common functionality is available in predefined SQL functions. By utilizing these built-in, ready-to-use functions, he can increase his productivity and spend his time creating any other necessary user-defined functions. Yan has also learned to distinguish between aggregate and scalar functions.

- 1. What aggregate function can Yan use to calculate the total number of CDs in the CD collection database?
  - a. SUM(column name)
  - **b.** COUNT(column name)
  - c. AVG (column name)
- 2. Yan is not quite sure how scalar functions work. Which of the following is a scalar function?
  - a. FIRST(column name) returns the first field in the specified column
  - **b.** SUM(column name) returns the total of all values in the column
  - c. UCASE(column name) returns the value of the field in all uppercase letters
- **3.** How is a stored procedure invoked?
  - a. RUN (procedure name, input values)
  - **b.** EXECUTE (procedure name, input values)
  - c. PERFORM (procedure name, input values)



- 1. The aggregate function Yan can use to calculate the total number of CDs in the CD collection database is:
  - b. COUNT(column name)
- 2. The following example is a scalar function:
  - c. UCASE(column name) returns the value of the field in all uppercase letters
- **3.** A stored procedure is invoked with:
  - b. EXECUTE (procedure name, input values)

#### **Essential details**

- Functions are one-word commands that return a single value written in the command set of SQL.
- **Aggregate functions** return a single value, calculated from values in a column.
- Scalar functions return a single value, based on the input value of a single field.
- **User-defined functions** are compact segments of user-written SQL code that can accept parameters and return either a value or a table.
- Stored procedures are precompiled groups of SQL statements saved to the database.

- http://msdn.microsoft.com/en-us/library/aa258901(SQL.80).aspx
- http://msdn.microsoft.com/en-us/library/ms177499.aspx
- http://msdn.microsoft.com/en-us/library/aa214363(SQL.80).aspx





# Manipulating Data

#### **IN THIS CHAPTER**

- 3.1A Select data utilizing SELECT with simple queries
- 3.1B Select data utilizing SELECT with complex queries
- 3.2 Insert data
- 3.3 Update data
- 3.4 Delete data





#### Select data utilizing SELECT with simple queries

**SCENARIO:** Katarina Larsson has always been very athletic; she enjoys kayaking, hiking, swimming, cycling, and more. So, Katarina was thrilled when she was hired as an intern in the information systems division of Adventure Works. Katarina is studying database management in college, so this internship is a valuable experience with the benefits of experiencing athletic adventures in Nova Scotia, Canada.

Part of her new position includes writing SQL queries to analyze data about current trends in the recreational activities on the island enjoyed by residents and tourists. Katarina is ready to start creating reports on the following activities:

- hiking
- · whale watching
- · kayaking

- camping
- golfing
- 1. Which command would ensure that return visitors are only counted once when running a query against the reservation system?
  - a. SELECT ONLY
  - **b.** SELECT DISTINCT
  - c. SELECT UNIQUE
- 2. For some of the reports it will be useful to see the results in alphabetical order. Which command will produce an alphabetical list?
  - a. ORDER BY column name (either ASC or DESC)
  - **b.** SORT BY column name (either ASC or DESC)
  - c. ARRANGE BY column name (either ASC or DESC)
- 3. A truth table is helpful in visualizing the results of logical operators. When comparing two fields, which condition *always* results in TRUE?
  - **a.** the AND operator and only one field = TRUE
  - **b**. the OR operator and at least one field = TRUE
  - **c.** the AND operator and at least one field = FALSE

<u>hint</u>

The SELECT statement can retrieve data from one or many tables or views; the result is stored in a result table called result set.

- 1. The command that would ensure that return visitors are only counted once is:
  - b. SELECT DISTINCT
- 2. The command that returns an alphabetical list is:
  - a. ORDER BY column name (either ASC or DESC)
- **3.** The condition that *always* results in TRUE is:
  - b. the OR operator and at least one field = TRUE

#### **Essential details**

- **SELECT** is the most-used SQL command for selecting the data from the database.
- **DISTINCT** returns only distinct (unique) values.
- WHERE specifies which rows to retrieve.
- ORDER BY specifies an order in which to return the rows.
- Boolean logical operators
  - AND displays a record if both the first condition and the second condition are true.
  - **OR** displays a record if either the first condition *or* the second conditions are true.
  - Truth tables show the relationships of the Boolean logical operators.

- http://msdn.microsoft.com/en-us/library/aa393276(VS.85).aspx
- http://msdn.microsoft.com/en-us/library/aa259187(SQL.80).aspx
- http://msdn.microsoft.com/en-us/library/ms691985(VS.85).aspx





#### Select data utilizing SELECT with complex queries

**SCENARIO:** Nova Scotia is a beautiful location and Katrina is enjoying a variety of outdoor activities in her free time. She loves her new job at Adventure Works because it is challenging and she is learning a great deal!

She is three weeks into her internship and realizes that by applying some complex queries to the recreational trends database she will be able to produce some very enlightening reports. She decides to take some time to review the concepts for subqueries (predicate, scalar, and table), UNIONS, JOINS, and INTERSECTS.

#### 1. Which statement best defines a predicate subquery?

- a. returns a single value; can be used in CASE expressions, WHERE clauses, ORDER BY, and SELECT
- ${f b.}$  returns a table based on the queries nested in the FROM clause
- c. uses extended logical constructs in the WHERE clause using AND, OR, LIKE, BETWEEN, AS, and TOP

#### 2. What is the difference between UNION and JOIN?

- **a.** UNION combines the results of two SQL queries when there is the same number of columns and data types; JOIN returns rows when there is at least *one* column match.
- **b.** UNION combines the results of two SQL queries when there is at least *one* column match; JOIN returns rows when there is the same number of columns and data types.
- **c.** UNION only returns rows that appear in both tables; JOIN returns rows when there is at least *one* column match.

#### 3. When should the INTERSECT query be used?

- a. to find all rows from the left table even if there are no matches
- **b.** to return all rows that appear in both tables, similar to a Boolean OR
- c. to return only the rows that appear in both tables, similar to a Boolean AND

<u>hint</u>

When using the UNION query, duplicates are automatically removed unless you specify UNION ALL.

- **1.** A predicate subquery:
  - c. uses extended logical constructs in the WHERE clause using AND, OR, LIKE, BETWEEN, AS, and TOP
- 2. The difference between UNION and JOIN is:
  - a. UNION combines the results of two SQL queries when there is the same number of columns and data types; JOIN returns rows when there is at least one column match
- 3. The INTERSECT query is used:
  - c. to return only the rows that appear in both tables, similar to a Boolean AND

#### **Essential details**

- **UNION** combines two or more SELECT statements with an OR function.
- **JOIN** is used to query data from two or more tables.
- **Subqueries** nest inside another query.
- INTERSECT combines two or more SELECT statements with an AND function.

- http://msdn.microsoft.com/en-us/library/aa393276(VS.85).aspx
- http://msdn.microsoft.com/en-us/library/aa259187(SQL.80).aspx
- http://msdn.microsoft.com/en-us/library/ms190659.aspx



#### **MANIPULATING DATA 3.2**

#### **Insert data**

**SCENARIO:** Katarina gained a better understanding of the database layout through her reporting project at Adventure Works. The database manager for the team has given her a new assignment. She will be responsible for writing the SQL stored procedures that can be used by the programmers to insert, update, and delete data from the database.

Adventure Works has gathered lots of new data from tourists about their preferences for recreational activities in Nova Scotia. Katarina's first task is to insert new rows into the database to store this data. Katarina wants to refresh her memory on how to efficiently and correctly insert data into a database before she attempts this very important task.

- 1. When designing the INSERT SQL, what happens if data is missing for a particular column?
  - **a.** The INSERT statement returns a syntax error.
  - **b.** The INSERT statement uses the default value for the column.
  - **c.** The INSERT statement inserts a NULL value in the column.
- 2. How can Katarina set up the INSERT to allow the programmer to copy rows from other tables?
  - a. She can use the INSERT INTO with a SELECT... FROM clause.
  - **b.** This cannot be done with an INSERT command; she must use a JOIN.
  - c. She can use row value constructors.
- 3. What is the correct syntax for inserting multiple rows at one time?
  - a. INSERT INTO table (column1, val1a), (column2, val2a);
  - **b.** INSERT (column1, column2) VALUES (val1a, val1b), (val2a, val2b)INTO table;
  - c. INSERT INTO table (column1, column2) VALUES (val1a, val1b), (val2a, val2b);

hint


Be aware of the default values for each column when inserting new rows. If new data is not specified the default value is used.

- **1.** If data is missing for a column:
  - b. the INSERT statement uses the default value for the column
- 2. To set up the INSERT to allow the programmer to copy rows from other tables:
  - a. use the INSERT INTO with a SELECT... FROM clause
- **3.** The correct syntax for inserting multiple rows at one time is:
  - c. INSERT INTO table (column1, column2) VALUES (val1a, val1b), (val2a, val2b);

#### **Essential details**

- The INSERT INTO statement is used to insert a new row in a table.
- The **INSERT INTO** with **SELECT** statement is used to insert a new row in a table when a sub-select is used instead of the VALUES clause.

- http://msdn.microsoft.com/en-us/library/ms365309.aspx
- http://msdn.microsoft.com/en-us/library/ms188263.aspx





#### **Update data**

**SCENARIO:** Because of her extensive work in adding data and creating reports from the Adventure Works database on recreational activities, Katarina has a better understanding of the company's database organization.

The database manager for the team is pleased with her progress and has given her a new assignment. She will be responsible for writing the SQL stored procedures that will be used by the developers to insert, update, and delete data from the database.

- 1. The developer wants to update all records in a database to reflect an increase in the provincial value-added tax from 8 percent to 10 percent. Which of the following is the correct syntax?
  - a. UPDATE RENTALS SET value added tax = .10;
  - **b.** SET sales tax rate = .10 IN RENTALS;
  - **c.** UPDATE sales tax rate = .10 IN RENTALS;
- 2. Katarina wants to update data if a condition is true and perform an alternative update if the condition is false. Which of the following is the best choice?
  - a. CASE statement
  - **b.** LIKE statement
  - c. IF/THEN/ELSE statement
- 3. One of the developers mentioned that sometimes he needs to update data in one table from another table. Which of the following is the correct syntax for this type of update?
  - a. UPDATE SET kayak = RENTALS.kayak + EQUIPMENT.kayak
    FROM RENTALS, EQUIPMENT;
  - **b.** UPDATE RENTALS SET RENTALS.kayak + EQUIPMENT.kayak;
  - C. UPDATE RENTALS SET kayak = RENTALS.kayak + EQUIPMENT.kayak FROM RENTALS, EQUIPMENT;

## <u>hint</u>

When using a

CASE statement, the

ELSE statements
(which returns NULL)
can be omitted.

- 1. To update all records in a database to reflect an increase in the provincial value-added tax from 8 percent to 10 percent the developer should use:
  - a. UPDATE RENTALS SET value added tax = .10
- **2.** Katarina can update data if a condition is true and perform an alternative update if the condition is false with the:
  - a. CASE statement
- **3.** To update data in one table from another table, the developer should use:
  - C. UPDATE RENTALS SET kayak = RENTALS.kayak + EQUIPMENT.kayak FROM RENTALS, EQUIPMENT

#### **Essential details**

- **UPDATE** is used to update existing records in a table.
- The WHERE clause in an UPDATE statement specifies the rows to update.
- CASE creates when-then-else functionality (WHEN this condition is met THEN do this).
- The value of the case expression is the value of the first WHEN clause that is true. If none is true, the result is the ELSE.

- http://msdn.microsoft.com/en-us/library/ms189074.aspx
- http://msdn.microsoft.com/en-us/library/aa275660(SQL.80).aspx



#### **MANIPULATING DATA 3.4**

#### **Delete data**

**SCENARIO:** Katarina learned a great deal about the Adventure Works database in her last few assignments and is ready to finish her assignment of writing the SQL stored procedures that can be used by the programmers to insert, update, and delete data from the database.

The last task in this assignment is for Katarina to use SQL to delete existing data in the database. The procedures must allow for the deletion of data from single or multiple tables and these transactions must ensure data and referential integrity.

- 1. What happens if a WHERE statement is not included with the DELETE statement?
  - a. The entire table is deleted
  - **b.** The data from the table is deleted
  - c. The user receives a syntax error
- 2. How are transactions useful when updating/deleting/adding records to a database?
  - a. They allows multiple statements to be grouped together to avoid data integrity errors
  - **b.** They count the number of changes to records in the table
  - c. They restrict updates to only allow one statement to execute at a time
- 3. How can a programmer enforce data integrity rules when making changes to the records in a database?
  - **a.** When all statements in a transaction have successfully completed, issue a commit statement
  - **b.** When all statements in a transaction have successfully completed, issue a rollback statement
  - **c.** When an error occurs in one statement inside a transaction, issue a comstatement and continue to the next statement

<u>hint</u>

To enforce data integrity when updating the database, group statements in a transaction using a commit statement.

- 1. If you do not include a WHERE statement in the DELETE statement:
  - b. the data from the table is deleted
- 2. Transactions are useful when updating/deleting/adding records to a database because:
  - a. they allow multiple statements to be grouped together to avoid data integrity errors
- 3. A programmer can enforce data integrity rules when making changes to the records in a database by:
  - a. when all statements in a transaction have successfully completed, issuing a commit statement

#### **Essential details**

- DELETE FROM deletes rows in a table.
- TRANSACTIONS are a set of two or more statements grouped into a single unit.
- ROLLBACK reverses changes.
- If all statements are correct within a single transaction the COMMIT command records the changes to the database.

- http://msdn.microsoft.com/en-us/library/ms233823(VS.80).aspx
- http://msdn.microsoft.com/en-us/library/ms233823.aspx
- http://msdn.microsoft.com/en-us/library/aa213068(v=SQL.80).aspx





# Understanding Data Storage

#### IN THIS CHAPTER

- 4.1 Understand normalization
- 4.2 Understand primary, foreign, and composite keys
- 4.3 Understand indexes



#### **Understand normalization**

**SCENARIO:** Natasha A. Desai is a student at Ohio State University and a member of Epsilon Pi Tau, an honor society for professions in technology. The Epsilon Pi Tau chapter is conducting a fundraising campaign with alumni to raise money for their organization.

Currently all records are kept manually in filing cabinets located in the Epsilon Pi Tau house on campus. Natasha has recently completed a class in database design and has volunteered to create a database to digitally store alumni information and generate an automated mailing.

The first step was gathering the data requirements, including:

- full name and maiden name if applicable
- street address, city, state, and zip
- email address (preference for email or postal mail)
- year of graduation

- degree(s) obtained
- previous year donation(s)

Natasha wants to create the database in Microsoft Access, but she realizes that the information is not in normalized form. Answer the questions to help normalize her database design.

#### 1. What is the goal of First Normal Form?

- a. minimize the inclusion of duplicate information
- **b.** identify primary and foreign keys
- c. remove columns not dependent on primary keys

## 2. Based on the requirements listed above, what subset(s) of data must be removed to make the database in Second Normal Form?

- a. city and state
- **b.** year of graduation
- c. previous year donation(s)

#### 3. What is not a benefit of enforcing Second and Third Normal Forms?

- a. reduced storage requirements
- **b.** implified query and update management
- c. indexed data for easy retrieval

### hint

A database of addresses can be simplified by storing the zip code only in the primary table and creating a separate table of city, state, and zip.

- 1. The goal of First Normal Form is:
  - a. minimize the inclusion of duplicate information
- 2. To make the database in Second Normal Form, the subsets of data to remove are:
  - a. city and state
- **3.** Enforcing Second and Third Normal Forms has the benefit of all except:
  - c. indexed data for easy retrieval

#### **Essential details**

- **Normalization** involves applying a body of techniques to a relational database to minimize the inclusion of duplicate information.
- **Normal Form** is the result of structuring (organizing) information to avoid redundancy and inconsistency and to promote efficient maintenance, storage, and updating.
- The First Normal Form (**1NF**) sets a few basic rules for a database: eliminate duplicative columns from the same table.
- The Second Normal Form (**2NF**) = 1NF + removing subsets of data that apply to multiple rows of a table and place them in separate tables.

score

/3

• The Third Normal Form (**3NF**) = 2NF + removing columns that are not dependent upon the primary key.

- http://msdn.microsoft.com/en-us/library/aa200276(office.11).aspx
- http://msdn.microsoft.com/en-us/library/aa139981(office.10).aspx





#### Understand primary, foreign, and composite keys

SCENARIO: The database of Epsilon Pi Tau alumni is progressing nicely! Natasha has applied the concepts of normalization to reduce storage requirements and simplify query and update procedures. The result of putting the database into Third Normal Form was four separate tables: demographic, zip code, degree, and donation.

The next step is to create primary, foreign, and composite keys for each table. This step will ensure a high level of data integrity and that the information is consistent and usable.

#### 1. Identify the best primary key for the demographic table:

- **a.** last name
- **b.** alumni ID (auto-generated by the system)
- c. last name plus first name

#### 2. Which of the following is an example of a foreign key?

- **a.** zip code
- **b.** year of graduation
- c. last name

#### 3. What is *not* a rule for the primary key?

- a. must be unique
- **b.** must be numeric
- c. must contain a value other than NULL



- 1. Identify the best primary key for the demographic table:
  - b. alumni id (auto generated by the system)
- 2. Which of the following is an example of a foreign key?
  - a. zip code
- **3.** What is *not* a rule for the primary key?
  - b. must be numeric

#### **Essential details**

- A **primary key** serves as the unique identifier of a specific row and uniquely defines a relationship within a database.
- A **foreign key** references the primary key in another table.
- Data integrity ensures that data is consistent, correct, and usable throughout the database.

- http://msdn.microsoft.com/en-us/library/ms191236.aspx
- http://msdn.microsoft.com/en-us/library/ms175464.aspx

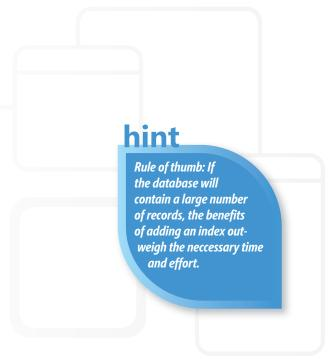


#### **Understand indexes**

SCENARIO: Natasha has almost finished the design and setup of the Epsilon Pi Tau alumni database. She is at the point of determining the need for indexes that would help honor society leaders retrieve data when they plan various events and promotions or when they need to contact members.

A quick review of the goals and advantages of indexes will help Natasha decide whether indexes will be valuable for the database and worth the time it will take to create them.

- 1. Because the primary key for the demographic table is a system-defined number, what should a good clustered index be based upon?
  - **a.** last name
  - **b.** gender
  - c. first name
- 2. Which is a characteristic of a non-clustered index?
  - **a.** contains the actual data pages or records
  - **b.** has keywords and pointers to the data
  - **c.** includes foreign keys
- 3. Which is *not* a result of using indexes?
  - a. increased speed of data retrieval
  - **b.** increased storage requirements
  - **c.** increased speed of writing records



- 1. A good clustered index for this table should be based upon:
  - a. last name
- 2. A non-clustered index:
  - b. has keywords and pointers to the data
- 3. Using indexes does not result in:
  - c. increased speed of writing records

#### **Essential details**

- An **index** contains keywords and associated data that point to the location of more comprehensive information, such as files and records on a disk or record keys in a database.
- In a **b-tree** structure for storing database indexes, each node in the tree contains a sorted list of key values and links that correspond to ranges of key values between the listed values.
- A non-clustered index is arranged similarly to the index of a book, where the index value points to the actual information.
- A **clustered index** is arranged in a special order to make retrieval of information faster with direct access to the information.

- http://msdn.microsoft.com/en-us/library/ms180978.aspx
- http://msdn.microsoft.com/en-us/library/aa933129(v=SQL.80).aspx





# Administering a Database

#### IN THIS CHAPTER

- 5.1 Understand database security concepts
- 5.2 Understand database backup and restore

#### **ADMINISTERING A DATABASE 5.1**

#### **Understand database security concepts**

**SCENARIO:** Recently there has been a great deal of media coverage about companies losing the records of customers and clients through a variety of security breaches. The Humongous Insurance Company does not want to see its name in the headlines, so officers decided to complete an internal audit to identify any possible security risks in their information systems. The team of analysts is very familiar with possible areas of risk such as physical security, internal security, and external security.

According to the auditors, the company has a sound security plan to ensure data integrity by identifying users and the actions they can perform, and to protect data from hackers. But other aspects need to be considered in a comprehensive security plan.

#### 1. What should be included in the physical security plan?

- **a.** location of the stored user accounts and passwords
- **b.** location of the database administrators
- c. location of servers with restricted access

#### 2. Which strategy is not related to an internal security plan?

- a. provide backups and operational continuity
- b. delete old and unused user accounts
- c. enforce user accounts to have strong passwords

#### 3. Which of the following is not an example of a security attack?

- a. applying roles to grant access
- b. privilege escalation
- c. SQL injection



- 1. The physical security plan should include the:
  - c. location of servers with restricted entry access
- 2. A strategy *not* related to internal security is:
  - a. provide backups and operational continuity
- **3.** The following is *not* an example of a security attack:
  - a. applying roles to grant access

#### **Essential details**

- A **security plan** identifies which users can do what action(s) to data in the database.
- A physical security plan addresses the safety of the actual location of the database.
- Access control ensures and restricts who can connect and what they can do.
- A **user account** provides users with access to the database.
- Roles grant permissions to the database. Defined roles give all users within a group the same permissions.

- http://msdn.microsoft.com/en-us/library/aa291801(VS.71).aspx
- http://msdn.microsoft.com/en-us/library/dd568741.aspx



#### **ADMINISTERING A DATABASE 5.2**

#### **Understand database backup and restore**

**SCENARIO:** The team of analysts has completed the internal security audit of the Humongous Insurance Company. They identified a few weaknesses in the system and recommended corrective measures to minimize the associated risks. But before they can complete their final report, they need to understand the backup and recovery plan.

Before meeting with the database administrator, the group reviewed database backup and restore concepts to better understand these processes as they relate to the unique situations of the Humongous Insurance Company.

- 1. Which of the following backup strategies only copies files that have changed since the last full backup?
  - a. partial backup
  - b. incremental backup
  - c. differential backup
- 2. In which situation is the use of a replication service recommended?
  - a. The database must be available 24 hours a day, 7 days a week.
  - **b.** The database is very resource-intensive.
  - **c.** The company uses offsite storage for database backups.
- 3. When performing a full backup, what information is optional?
  - a. data that has not changed
  - **b.** server files such as user security NAT
  - c. data that has not changed since the last full backup



- 1. The backup strategies that only copies files that have changed since the last full backup is:
  - c. differential backup
- 2. Replication services are recommended when:
  - a. the database must be available 24 hours a day, 7 days a week
- 3. Optional information for a full backup includes:
  - b. server files such as user security NAT

#### **Essential details**

- **Backup** is a process of saving all critical data to re-create the database in useful form in a relatively short time.
- In a full backup all files are copied for possible future retrieval.
- In an **incremental backup** only files that have been changed since the last backup are copied.
- In a **differential backup** only files that have been changed since the last *full\_*backup are copied.
- **Replicated services** re-create a full or incremental reproduction of the database.

- http://msdn.microsoft.com/en-us/library/ms187510.aspx
- http://msdn.microsoft.com/en-us/library/ms188312.aspx





# Database Concepts Review

#### IN THIS CHAPTER

Database administration fundamentals review



#### **DATABASE CONCEPTS REVIEW**

#### Database administration fundamentals review

**SCENARIO:** Congratulations! You have reached the end of the Student Study Guide for database administration. We hope you enjoyed the scenarios and are now aware of how databases touch many aspects of life in today's exciting technical world. Skills in data base administration can open doors to your future career.

The questions and hints included in this study guide will be helpful in preparation for the Database Administration certification exam.

#### 1. Knowledge of which core database concepts will ensure that you are prepared for the Database Administration certification exam?

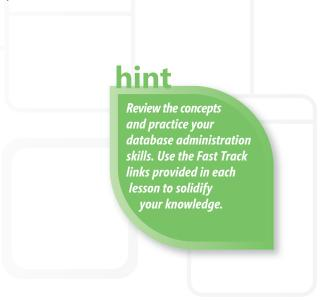
- a. Relational Database Management System, Data Manipulation Language, Data Definition Language, SQL
- **b.** electrical engineering, data types, views, and graphical designers
- c. database backups, development languages, and restoration techniques

#### 2. Which of the following are *not* methods to manipulate data?

- a. select, insert, update, and delete
- **b.** creation of stored procedures and functions
- **c.** creation of primary and foreign keys

#### 3. What is normalization?

- a. a technique to minimize the inclusion of duplicate information
- **b.** a process used to backup and restore the database
- **c.** a strategy to provide keywords and pointers to stored data



- 1. Core database concepts include:
  - a. RDBMS, DML, DDL, SQL
- 2. Data is not manipulated by:
  - c. creating primary and foreign keys
- **3.** Normalization is a:
  - **a.** a technique to minimize the inclusion of duplicate information

#### **Essential details**

- Most modern database management systems implement a **relational model** in which the data is organized in relations (tables).
- **RDBMS** is the acronym for **R**elational **D**ata Base **M**anagement **S**ystem.
- Structured query language (**SQL**) is a database sublanguage used in querying, updating, and managing relational databases.
- Data manipulation language (DML) is used to insert data in, update, and query a database.
- Data definition language (**DDL**) defines all attributes and properties of a database, especially record layouts, field definitions, key fields, file locations, and storage strategy.
- **Normal Form** is the result of structuring (organizing) information to avoid redundancy and to promote efficient maintenance, storage, and updating.

- http://msdn.microsoft.com/en-us/data/default.aspx
- http://msdn.microsoft.com/en-us/sqlserver/default.aspx